

TFM FIREPLACES PTY LTD

PH: 0416 288 220 FAX: (02) 98161 883

info@tfmfireplaces.com www.tfmfireplaces.com.au

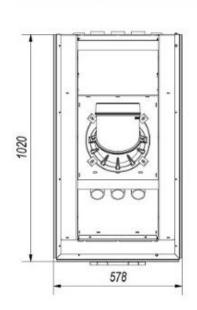


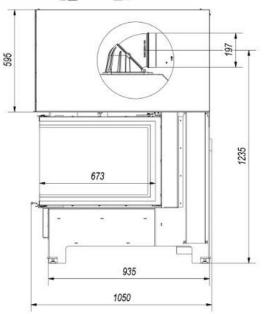


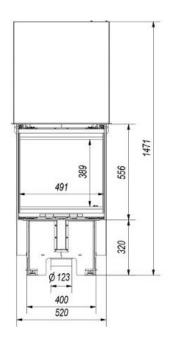
NBU 500/700

\$7,980.00

Three-sided glazed NBU insert has a unique aesthetic and exceptional functionality. The singular decorative glass visually enlarges the front of the insert and emphasizes the view of the fire. Apart from these visual effects, the insert guarantees efficient heating and ecological wood combustion.







Technical Information

Rated Output: 11 kW

Range of Heating Power: 7 – 12.5 kW

Weight of the fireplace: 299 kg

Smoke Flue Diameter: 200 mm

Log Length: 50 cm

CO emissions (at 13% O₂): 0.10%

Average Flue Gas Temperature: 264 °C

Stove Efficiency: 80 %

Width x Height x Depth (cm): 57.8 x 147.1 x 102

Key Features

3 Large Viewing Windows

Frameless Glass Design

Acumotte Lining

Heat-Resistant Ceramic Glass up to 800 ° C

Parental lock protecting from uncontrolled

door opening

Self-Cleaning Glass

Elegant "Lift Up" Sliding Door

Made From High Quality Heat Resistant Steel

External Air Supply